### RADIO-RE102 — Multi Receiver

**Specifications and Programming Instructions** 

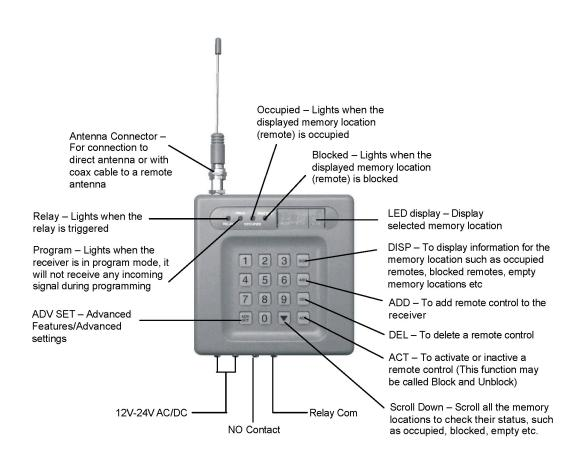
### **⚠ WARNING**

# TO REDUCE THE RISK OF SEVERE INJURY OR DEATH TO PERSONS:

- READ AND FOLLOW ALL INSTALLATION INSTRUCTIONS.
- 2. Disconnect power to access device before installing the receiver or servicing this unit.
- 3. Activate the door ONLY when it can be seen clearly, is properly adjusted, and there are no obstructions to the door travel.
- NEVER permit anyone to cross path of a closing door.

#### Introduction

The receiver is an access control receiver capable of having up to 1000 remote controls. Each remote control can be individually added, deleted, or temporarily disabled.



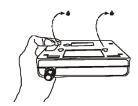
### **RADIO-RE102 – Multi Receiver**

### **Specifications and Programming Instructions**

#### **Installation Instructions**



- 2. Connect the Radio's "N.O. Contact" to Terminal #3 on the Manaras-Opera ECB.
- 3. Connect the Radio's "Relay Com" to Terminal #4 on the Manaras-Opera ECB.
- 4. Connect the Radio's "12V-24VAC/DC" to Terminal #1 and #2 on the Manaras-Opera ECB.



#### Operation

#### **Basic functions**

Add Remote Controls to auto assigned location



Display will then show the next available memory location.

Press DISP twice to exit or add another remote by pressing its button.

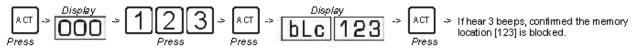
#### Delete Remate Control

Delete the remote control(s) from the memory location, e.g. 123.

Press DISP twice to exit or enter another memory location to delete.

#### Block Remote Control (Inactivate)

This is to temporary disable specific remote control(s) from the memory location, e.g. 123.



Press DISP twice to exit or enter another memory location to block.

If a signal from a blocked remote is received, the receiver will sound a long beep and the memory location will be displayed. But the relay will not be activated.

#### Unblock Remote Control (Activate)

This is to reactivate the blocked remote control(s), e.g. 123.



Press DISP twice to exit or enter another memorylocation to unblock.

# HOW TO ORDER REPAIR PARTS

# **DEVANCO CANADA**

19192 HAY ROAD, UNIT Q SUMMERSTOWN, ON K0C 2E0

TOLL FREE: 855-931-3334

www.devancocanada.com

WHEN ORDERING REPAIR PARTS
PLEASE SUPPLY THE
FOLLOWING INFORMATION:

- **✓ PART NUMBER**
- ✓ DESCRIPTION
- ✓ MODEL NUMBER