IS40 / IS40XL

MOTION & PRESENCE SENSOR FAMILY FOR INDUSTRIAL DOORS





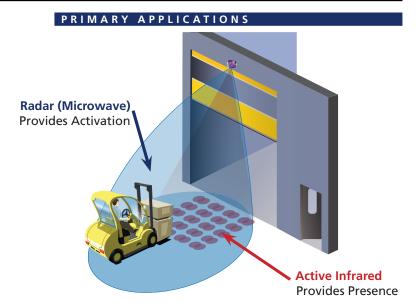












DESCRIPTION

BEA's IS40 / IS40XL are dual technology sensors designed to provide motion and presence detection in industrial applications.

The standard IS40 can be mounted from 96 to 192 inches (8 ft \times 16 ft) to fit any industrial application. For lower mounting heights, BEA's IS40XL can be mounted from 78 to 138 inches (6.5 ft \times 11.5 ft).

Housed in a rugged NEMA 4 rated enclosure, the IS40 / IS40XL will operate in harsh environments, capable of withstanding damage caused by wind-blown dust and rain and hosedirected water.

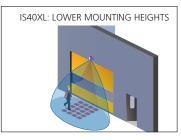
FEATURES & BENEFITS

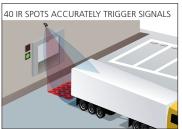
- Bidirectional, unidirectional approach and unidirectional depart microwave detection options
- Six modes of detection filtering are available for microwave immunity, as well as pedestrian and parallel traffic rejection
- Nine unique infrared patterns capable of highly flexible presence detection in any industrial environment
- Up to seven minimum object targets
- Adjustable infrared immunity modes mitigate environmental disturbances such as subtle door vibrations, light and sun
- Remote control programming enables user to quickly and safely make changes from the ground (sold separately)



APPLICATIONS



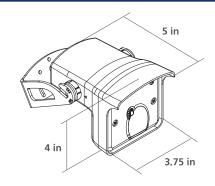




TECHNIC	AL SPECIF	ICATIONS
ILECHNICA	AL SPECIF	ICAIIONS

Technology	Microwave Doppler Radar	Active Infrared
Detection Mode	Motion	Presence
LED Signal	Green (Activation Relay)	Red (Presence Relay)
Transmitter Frequency / Wavelength	24.150 GHz	875 nm
Transmitter Power Density	< 5 mW / cm ²	< 250 mW / m ²
Max. Detection Field IS40 IS40XL	156 in × 198 in 156 in × 78 in	120 in × 120 in 90 in × 90 in
Output Hold Time	0.5 s – 9 s	0.5 s
Min. Detection Speed	2 in / s in sensor axis	0 in / s
Tilt Angle	−8° − 22° (Relative to sensor face)	15° – 45°
Mains Frequency	50 – 60 Hz	
Power Consumption	< 3.5 W	
Relay Output Max. Contact Voltage Max. Contact Current Max. Switching Power	2 relays (free of potential change-over contact) 42 VAC / VDC 1 A (resistive) 30 W (DC) / 48 VA (AC)	
Installation Height		
IS40 IS40XL	96 in – 192 in (8 ft – 16 ft) 78 in – 138 in (6.5 – 11.5 ft)	
Temperature Range	–22 °F – 140 °F	
Dimensions	3.75 in (W) × 4 in (H) × 5 in (D)	
Materials	ABS & Polycarbonate	
Cable Length	360 in (30 ft)	
Degree of Protection	NEMA 4 / IP65	
Norm Conformance	R&TTE: 1999 / 5 / EC; EMC 2004 / 108 / EEC	
Degree of Protection	NEMA 4/IP65 R&TTE: 1999/5/EC;	

DIMENSIONAL DRAWINGS



RELATED PRODUCTS



MOTION & PRESENCE SENSOR



EXTRA-LOW MOTION & PRESENCE SENSOR



PRESENCE SENSOR



10INDBRACKET INDUSTRIAL MOUNTING BRACKET



10MINIBRACKET SHORT ADJUSTABLE MOUNTING BRACKET



10SPOTFINDER INFRARED SPOTFINDER



10REMOTE BEA UNIVERSAL REMOTE CONTROL