### Lear Car2U<sup>®</sup> Repeater Kit Instructions

#### INTRODUCTION


The Car2U Repeater Kit is designed to allow compatibility between a new Chamberlain<sup>®</sup>, Sears Craftsman<sup>®</sup>, or LiftMaster<sup>®</sup>\* Garage Door Opener and the Car2U system in your vehicle. Refer to your vehicle owner's manual for specific instructions on programming the Car2U system. Your model may look different than illustrated in this programming guide.


\* Chaimberlain and LiftMaster are Trademarks of Chamberlain Group, Sears is a Trade of Sears Roebuck.

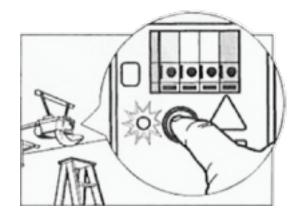
#### INSTALL AND PROGRAM THE CAR2U REPEATER

Be sure that your vehicle is parked outside of the garage before programming the Car2U Repeater Kit. Two people may be needed to program the Car2U system.

1. Plug the Car2U Repeater into a 120 Vac polarized outlet, located as close as possible to your garage door opener.









**2.** Straighten the antenna.

 Follow the Car2U rolling code program instructions. Use the YELLOW Learn button on the garage door opener. The Learn LED will grow steadily.

## HOW TO ORDER REPAIR PARTS

# **DEVANCO CANADA**

19192 HAY ROAD, UNIT Q SUMMERSTOWN, ON KOC 2E0

TOLL FREE: 855-931-3334 www.devancocanada.com

WHEN ORDERING REPAIR PARTS PLEASE SUPPLY THE FOLLOWING INFORMATION:

✓ PART NUMBER✓ DESCRIPTION✓ MODEL NUMBER